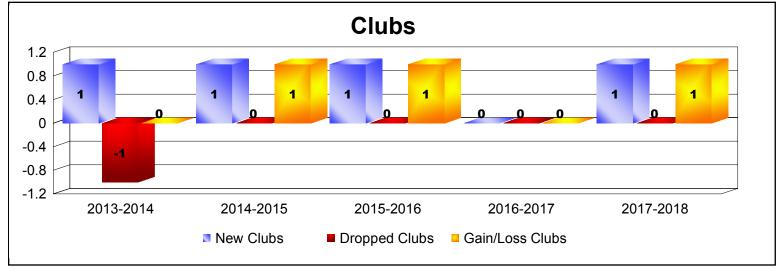
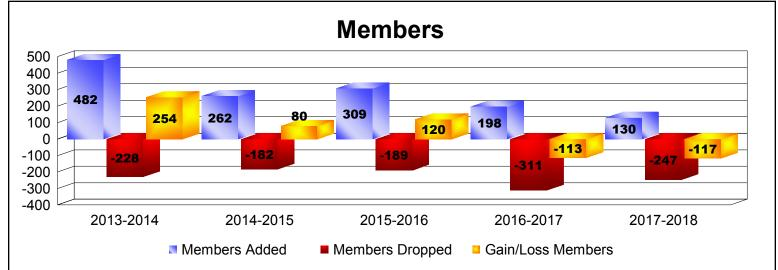
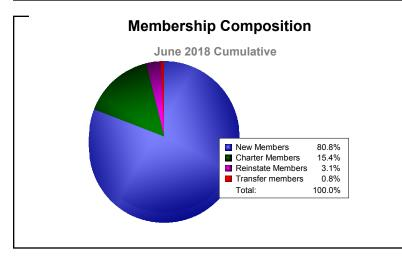
District 333 D

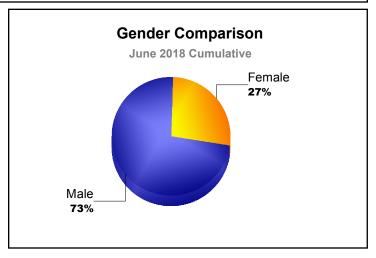
As of June 2018 Cumulative

Year	New Clubs	Dropped Clubs	Gain/ Loss Clubs	New Members	Charter Members	Reinstate Members	Transfer Members	Total Member Added	Total Members Dropped	Gain/ Loss Members
2013-2014	1	-1	0	453	22	5	2	482	-228	254
2014-2015	1	0	1	224	30	8	0	262	-182	80
2015-2016	1	0	1	274	28	5	2	309	-189	120
2016-2017	0	0	0	197	0	1	0	198	-311	-113
2017-2018	1	0	1	105	20	4	1	130	-247	-117
Average	1	0	1	251	20	5	1	276	-231	45









MBR0065 Page 1 of 1 8/27/2018 9:24:15AM